How to Set Up and Protect Your ID.me Account

A simple and secure process



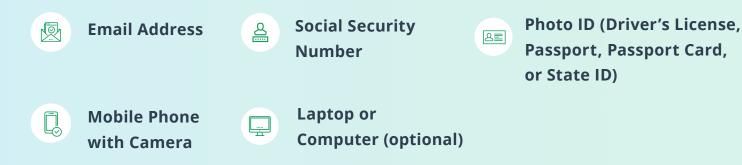
ID.me

Multiple state government agencies have partnered with ID.me to create a highly secure identity verification process that ensures you, and **only you**, will be able to access your unemployment benefits.

In just a few short steps, you'll create your ID.me login, secure your account, and verify your identity. Moving forward, you can use your ID.me account to access hundreds of other websites that offer ID.me as a login option. These include federal and state government agencies as well as healthcare platforms.



What You'll Need:



Set Up Your ID.me Account

If you already have an ID.me account, you can **simply sign in** by clicking "Sign in to ID.me" and entering your login credentials. Otherwise, follow the steps below.



STEP 1

To **create your ID.me account**, enter an email address you can access and choose a password. Click the checkbox to accept ID.me's terms and conditions and privacy policy. Then, click "Create account."

STEP 2

Check your inbox for an email from ID.me. Click the button in the email to **confirm your email address.** Then, return to your browser. The page will automatically move forward to the next step.

| Ø | |
|--|--|
| ID. me + III GA | |
| Create an ID.me account | |
| Already have an ID.me account? Sign in to ID.me | |
| Email Enter your email address | |
| Password | |
| Enter password Confirm password | |
| Reenter password | |
| Create account | |
| | |



Secure Your Account Completing this step makes your account more secure



To **protect your account**, you'll set up extra security called multi-factor authentication (MFA). MFA uses a one-time passcode that is sent to your phone or generated via a mobile app each time you log in.

STEP 1

Choose an MFA option. You can receive a passcode via text message or phone call. You can also choose one of the other listed methods which use a phone app or physical key fob to securely send the passcode.

STEP 2

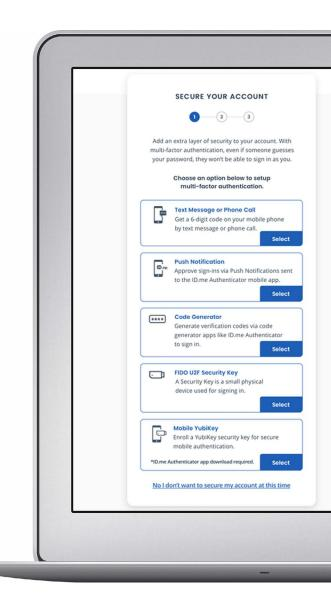
Most people choose to send the passcode to their phone. **Just enter your phone number** and then check your text messages or answer the phone to receive your 6-digit passcode.

STEP 3

Back on your browser, **enter the 6-digit passcode** and click continue.

STEP 4

If you want, you can **generate and save a recovery code**. The recovery code allows you to access your account even if you don't have the phone or device you used to set up MFA.



Verify Your Identity

Completing this process once also allows you to access other sites that offer ID.me as a sign-in option.

Proving your identity is as simple as uploading a photo of your government ID and taking a selfie. By verifying your identity through ID.me, your state unemployment agency ensures that you, and only you, are able to receive access to your unemployment benefits.

| VERIFY YOUR IDENTITY There are several options for you to verify your identity and this process only uses a few minutes. | |
|---|--|
| You'll only need to verify your identity once. We'll need your permission to use details from your credit profile and only policy vorses only groun identity, Don't worry this won't affect your credit score. | |
| Choose a verification method | |
| Driver's license or state D Uplant plans dyna dwr Licens er state D and erers ynar tooli strad y honter. | |
| Peapert Updata a price of your peapers Notif Security writter. | |
| Prospect cool Used plants of your paragont cord and enter your cond anoung number. DDM R Row | |
| Ldon't live in the United States | |
| | |
| | |
| | |
| | |
| | |

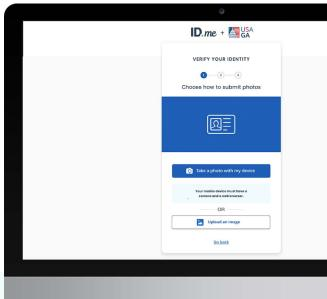
STEP 1

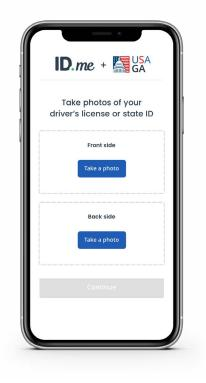
Choose a document type to submit: driver's license, state ID, passport, or passport card.



STEP 2

Either **upload existing photos** from your desktop OR **type in the phone number** of a cell phone that can take pictures. If you choose to take pictures with your phone, ID.me will text you a secure link that will open your phone camera.



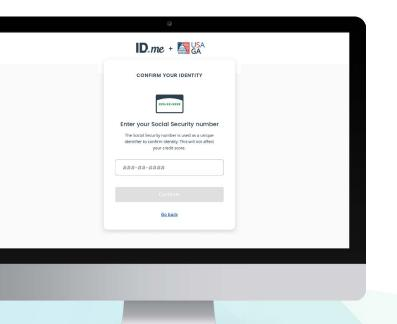


STEP 3

Follow the instructions to **take pictures of your ID.** For a driver's license, state ID, or passport card, remember to take a photo of the front and back. When you're satisfied with the photos, click continue.

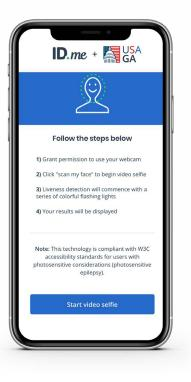
STEP 4

Follow the instructions to take a **video selfie**. Ensure you're in a well-lit area. You'll be asked to look at the colors on your phone screen while ID.me takes a short video selfie to verify that you're really you.



STEP 5

The final step to verify your identity is to enter your Social Security number. Why does ID.me ask for this?







Confirm and Authorize

You're almost there!

The last step is to confirm your information and authorize ID.me to securely share your identity verification information with your state unemployment agency. ID.me will never share your information without your permission.

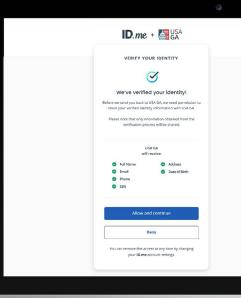
STEP 1

Make sure that all your information is **accurate and complete.** If it is, check the box attesting that the information is accurate, and then click continue. If not, hit the edit buttons to make changes.

STEP 2

You'll see a message saying that your identity has been successfully verified. By clicking **"Allow and continue,"** ID.me will be able to send your information to the agency and you will be granted access to your account.

| VERIFY | YOUR IDENTITY |
|------------------|--|
| 0-0- | - O -0 |
| 0.00 | |
| | your information nation you've entered with details |
| | our credit profile. |
| What does this n | nean? v |
| Full legal name | EDIT |
| First name | Casey |
| Middle name | |
| Last name | Owens |
| Birth date | 08/30/1972 |
| Current home or | ddress EDIT |
| Street address | 123 Main Avenue Southwest |
| City | Mclean |
| State | VA |
| Zip code | 23456 |
| Phone | |
| Mabile abone # | (123) 456-7890 |



YOU'RE ALMOST THERE

Complete identity verification

Have your documents inspected virtually. Connect with a trained and certified ID.me Trusted Referee on a secure, two-way video call.

Verify identity on a video call

or retry the previous steps

V

Why am I seeing this?

Get Stuck Along the Way?

At ID.me we have a **No Identity Left Behind** mission. If you get stuck along the way, we are here to help. You'll see a screen inviting you to connect with an ID.me team member via video call who will verify your identity in moments.

If you have additional questions, please navigate to **help. id.me** and ask our virtual assistant or submit a request. Our member support team is available 24 hours a day, 7 days a week and will get back to you as soon as possible.